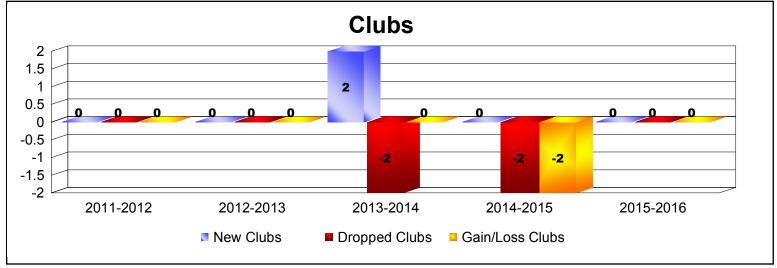
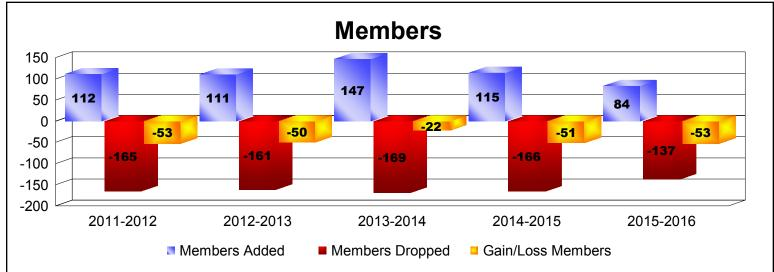
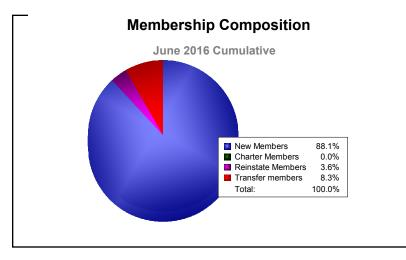
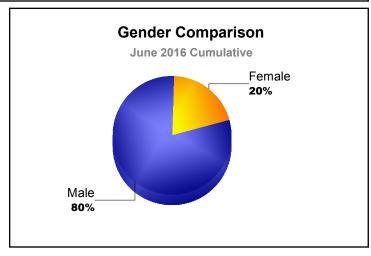
District 9 MC As of June 2016 Cumulative

Year	New Clubs	Dropped Clubs	Gain/ Loss Clubs	New Members	Charter Members	Reinstate Members	Transfer Members	Total Member Added	Total Members Dropped	Gain/ Loss Members
2011-2012	0	0	0	95	0	9	8	112	-165	-53
2012-2013	0	0	0	98	0	6	7	111	-161	-50
2013-2014	2	-2	0	82	53	10	2	147	-169	-22
2014-2015	0	-2	-2	107	2	2	4	115	-166	-51
2015-2016	0	0	0	74	0	3	7	84	-137	-53
Average	0	-1	0	91	11	6	6	114	-160	-46









MBR0065 Page 1 of 1 9/15/2016 10:44:21AM